AFOLUX KIOSK Application Series





























Enhanced Features



Built-in 2.0 mega-pixel webcam with auto focus function



Four standard RS-232 connector with selectable RI/+5V/+12V and eight USB 2.0



Triggers a system reset if the main program, due to some fault condition



System health supervision API to track the system status



Built-in stereo saves the expense to set up the external speakers; Line out speakers enhance the effectiveness to attract customers attention





(intel)

Clean, Attractive Design

(intel)

AT/ATX



Higher Performance, More Energy-Efficiency

The AFL-315A integrated with an Intel® Core™2 Duo platform provides higher performance and ensures your system can do more at once without slowing down.



130W

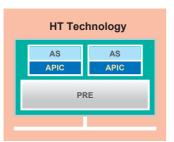
Cache

2MB









Dual-Core PRF PRF

(intel Core 2 (intel

CPU Number speed E6400 2.13G

950

	E6320 1.86G 1066	1066	4MB		
Core 2 Duo	E6300	1.86G		2MB	
	E4400	2G		2MB	65W
	E4300	1.8G	800	2MB	
Pentium® Dual-Core	E2160	1.8G		1MB	
	440	2.00G			
Celeron®	430	1.8G	800	512K	35W
	420	1.6G			
Pentium® Ex	965	3.73G	1066	2X2M	130W
rentium® EX	955	3.46G			130W
Pentium® D	960	3.6G	900	ZAZIVI	130W
Pentium® D	0.50	0.40	800		40014/

3.4G

screen display

AS = Architecture State (registers, flags, timestamp counter, etc.)

APIC = Advanced Programmable Interrupt Controlle

PER = Processor Execution Resources (execution units, instruction decode, etc.)

Strong Multimedia Feature

AFL-315A provides outstanding image quality and high performance for immersive multimedia play. Users will experience revolutionary performance, unbelievable system responsiveness. MDM-W201S wide

• Dual Display



Built in DVI and VGA video out to extend your content **VGA** DVI Dual Display

• Built-in USB 2MP Camera and Speakers

The AFL-315A built-in CMOS camera module is specially designed and fabricated for KIOSK applications.

The camera module combines a UXGA CMOS sensor with integrated lens to deliver high performance images quality. It has a USB2.0 High Speed interface, and has the capability of transferring uncompressed data in UXGA mode at 15 fps and VGA mode at 30 fps.

- UXGA resolution image sensor
- Video resolution:
- 1600x1200, 1280x1024, 1024x768, 800x600, 640x480, 352x288, 320x240, 176x144, 160x120.
- Frame rate:
- 1600x1200@ 15 fps max, 640x480@ 30fps max.
- Max. image transfer rate:
 2M @ MJPG 15fps; 1.3M @ MJPG 15fps;
- VGA @ MJPG 30fps Video format:
- YUY2' MJPG' I240 · Auto white balance
- Auto exposure
- Auto gain control
- Auto Focus@ 10cm ~ infinity..
- High speed USB2.0 interface
- GA compliant







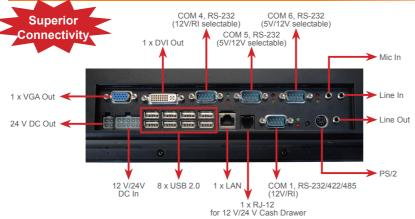
HR Employees/Job Applications Kiosk



Desk top KIOSK for employee fill out online forms and interview with managers







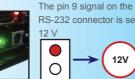


10

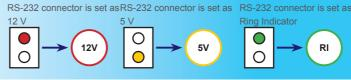
(1) Four RS-232 with selectable 5V/12V/RI

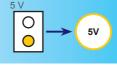
LED indicator for identifying power status selected by jumper (Red: 12V/ Yellow: 5V/ Green: RI) RI: Ring Indicator





LED is red:





LED is yellow: The pin 9 signal on the







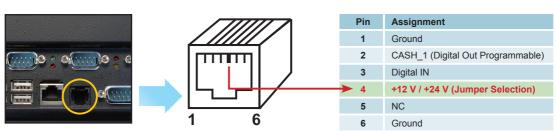
The pin 9 signal on the

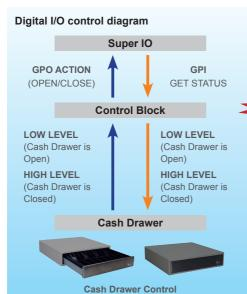
RI

0

ACE-D825A (3) Cash drawer port via RJ-12 with 12 V/24 V power

Equipped with a digital I/O RJ-12 12 V/24 V port that provides extension for peripherals such as a cash drawer device.





IEI ISMM cash drawer status monitoring

IEI also provides a guick and easy tool (ISMM API) to develop specific application



Self-development system program

IEI Intelligent System Management Module (ISMM)

IEI Intelligent System Management Module (ISMM)

AFL-315A is equipped with the patented IEI system management module that tracks system and CPU temperature, voltages and cooling fan speeds etc. The system management module quickly captures system health parameters and provides feedback to system users to ensure the users can prevent system crashes due to system instabilities and damage.

Functions



Supervisor !!

Real-time Hardware



Temp.



Dynamic fan speed controlling



Real time voltage alarm



Easy digital I/O configuration



Trouble free watch dog timer tester



Flexibility user profile recover



Cash drawer status monitoring

Unlimited Connection Bluetooth and Wi-Fi



A preinstalled Bluetooth module communicates with a wide range of electronic products from PDAs, cellular phones and printers, to barcode readers.





The integrated PIFA antenna on the AFL-315A ensures an uninterrupted wireless connection. PIFA type antennas can receive high-quality, uniform signals in any location from all directions without any signal degradation or impedance and are the most efficient ..





Easy Access Drive Bay

Easy access storage drive bay design for quick storage installation without any trouble.



Easy HDD and CF Card Installation



Flexible AT/ATX Power Mode

Flexible AT/ATX power mode easily selected by jumper settings allows you to select the most suitable power mode for your unique requirements.

• AT Mode Automatic system boot when power



ATX Mode Remote control the system via network



IQ Mount Support

The AFL-315A VESA mounting standard(100 mm x 100 mm) and can be mounted virtually anywhere. The AFL-315A can be mounted on a wall, panel, stand or arm. These flexible mounting options ensure the system can be installed in the best location for your needs.

Install Anywhere~

Wall Mount

Requires no cut out in the wall surface. It mounts directly on the existing wall or desk.



Food ordering Kiosk on the

Fastening the retention screw to secure the PPC



Wall Mount Kit

Portrait/Landscape

Right/Left Pan (270°)

Panel Mount

Requires a cut out in the wall surface. With four clamps to tighten the screws that pass through the panel mounting clamps



Easy installed in the KIOSK enclosure



Panel Mount Kit



Stand

Adjustable stand kit allow users to work in comfort, reducing neck and back strain from improperly positioned screens and easily movable to anywhere.

STAND-A19 supports up to 7.5Kg STAND-B19 supports up to 7.2Kg

Comfortable Stand

STAND-B19

ARM

Height Adjustment(13 cm)

Forward & Back Tilt(+25°/-5°)

Dimensions (Unit: mm)

Adjustable monitor arms could be easily mounted on the wall, ceiling, and desk.

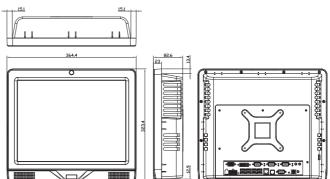




Easy cable organize !!

































Specifications



AFL-315AB-945 (Black color)



AFL-315AW-945 (White color)

		,	
LCD Size 15"		Brightness (cd/m²)	350
Max Resolution	1024 x 768	SSD	CF Type II
Contrast Ratio	700:1	Watchdog Timer	Software Programmable supports 1~255 sec. System re
LCD Color	262K	Audio	AMP 1.5W+AMP 1.5W (Built-in Stereo Speakers)
LCD Color	202K	Camera	2 Mega pixel with Autofocus
Pixel Pitch (mm)	0.297(H) x 0.297(V)		1 x PCle mini card
Viewing Angle (H-V)	140(H) / 125(V)	Expansion	1 x Mini PCI Interface (Wireless LAN Module)
Backlight MTBF	50,000 hrs		1 x Bluetooth module (USB interface, Bluetooth V2.0)
SBC Model	AFLMB-9454-R10	HDD Drive Bay	1 x 3.5" SATA HDD bay or 1 x 2.5" SATA HDD bay
CPU	Intel® Dual Core Desktop Processor(E2160) 1.8GHz or others	Construction Material	ABS + PC Plastic front frame
Chipset	Intel® 945G	Mounting	Panel, Wall, Stand and Arm (VESA 100mm x 100mm)
Memory	DDR2 1GB support up to 4GB	Front Panel Color	Black or White
	1 x 12V/24V DC Input Jack	Dimension (WxHxD) (mm)	363 x 322 x 80
	1 x PS/2	Operation Temperature (°C)	0°C~45°C
	3 x RS-232 COM port	Storate Temperature (°C)	-20°C~80°C
	1 x RS-232/422/485 COM port	Net Weight	6.8 kg
	1 x RJ-12, 12V/24V Cash Drawer Port	IP Level (front panel)	IP 64
	1 x RJ-45 for GbE LAN	EMC	CE, FCC, CCC
I/O Ports and Switches	8 x USB 2.0	Safety	UL, CB
	1 x Power Switch	Touch Screen	Resistive Type 5-Wire (touch controller IC is on board)
	1 x Reset Button		ACE-D825AH: 252W
	1 x DVI port	Power Adapter	Input: 90VAC~264VAC @ 50/60Hz
	1 x VGA port		Output:12VDC at 15A, 24VDC at 3A

11 Embedded System

12
Industrial
Computer

Industrial
Computer
Chassis

13 Power Supply

14 Peripherals

Options

Options	Model name	
Panel mount kit	AFLPK-315A	
Wall mount kit	AFLWK-19	
Stand	STAND-A19/STAND-B19	
Stand	STAND-210-RS	
ARM	ARM-11-RS/ARM-31-RS	

1 x Line in, 1 x Line out, 1 x MIC in

1 x 24V DC Output Jack

Packing List

102 W

1 x Power Cable
1 x Utility CD
1 x Screw Kit
1 x Touch Pen
1 x 252 W PSU

Ordering Information

	AFL-315AB-945-E2160/WT-R/1GB/160G	15" 350 cd/m² XGA panel PC w/ Dual-Core E2160 1.8GHz CPU,1GB DDR2 RAM, 160G SATA HDD,802.11 b/g wireless module, touch screen, 2MP Camera, Bluetooth, black color
AFL-315AW-945-E2160/WT-R/1GB/1600		15" 350 cd/m² XGA panel PC w/ Dual-Core E2160 1.8GHz CPU,1GB DDR2 RAM, 160G SATA HDD,802.11 b/g wireless module, touch screen, 2MP Camera, Bluetooth, white color

Power Consumption

If you need other configuration, please contact us.